



CONTENTS

COLLECTION

- 1. Moodboards
- 2. Silhouettes
 - 3. Photoshoot
- 4. Collection Plan
- 5. Fabrics and finishings
 - 6. Technical Sheets
 - Look 1
 - Look 2
 - Look 3
 - Look 4
 - Look 5
 - Look 6
 - Look 7

LINEAR BIS

- 1. Moodboard
 - 2. Silhouettes
- 3. Collection Plan
 - 4. Fabrics
- 5. Technical Sheets
 - Look 1
 - Look 2
 - Look 3
 - Look 4
 - 6. MARKETING

"La Vénus d'Alexandrie (Vénus Bleue)"

The blue pigment all over inspired the idea of having the blue colour wrapped around on the bodice. It highlights the diversity of the colour.



HIDDEN STRUCTURE



FLOW

SHEER FABRICS

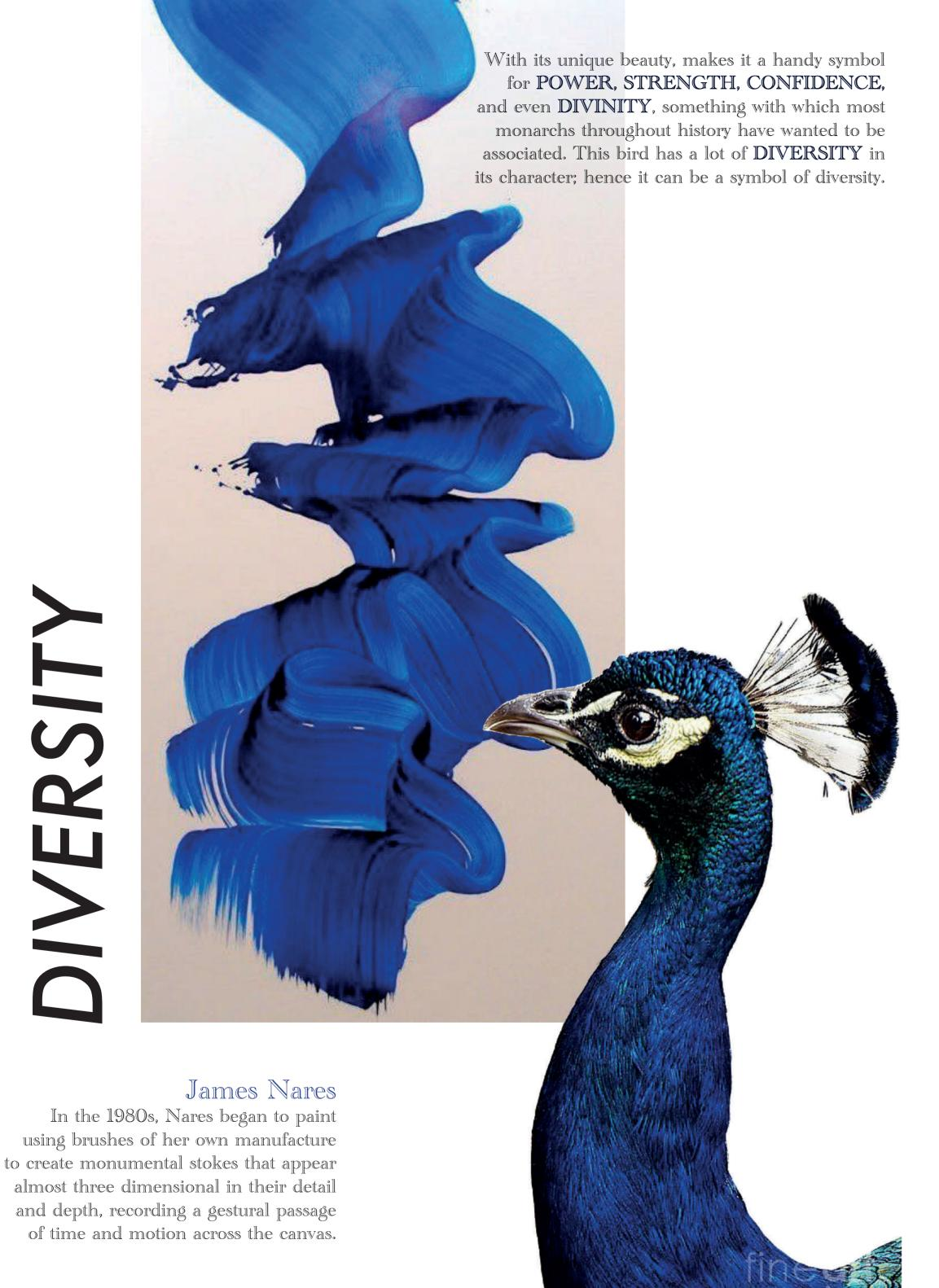



MOVEMENT





"Something that's not visible to people does not mean that it does not exist." - Inspiration to hidden boning structure underneath the Pleats all over.






PEACOCK'S TRAIN By Alexandra Romano



276 C

7687 C

7690 C









- Seamless sides
- Pleats without seams
- Adjustable straps till the back
- Invisible zipper in the left back boning seam
 - 4 boning seams
- Button down seam closure





B1







DESCRIPTION

- Seamless pleats
- Middle strap attached with a hook in the back neck
 - 2 small 6mm straps and 1 9mm adjustable strap attached with an anneau till the back
- Hooks and eyes closure in the back

DESCRIPTION

- Pleated band in the back
- Triangle cutout in the back
- French seam in the back





*B*1





DESCRIPTION

- Floor Length
- Ribbon finishing with double topstitch
 - 5mm rolled hem
- Pleated bonnet with elastic finishing
- Anneau attaching bonnet and straps till the back





- Without basque
- Seam in the middle
- Adjustable straps till the back
- Hooks and eyes closure in the back
- Boning near the closure

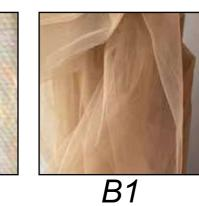
DESCRIPTION

- 6 boning seams
- French side seams
- Seamless pleats in different directions
- Hooks and eyes closure in the back

DESCRIPTION

 Pleated band on the right hip







DESCRIPTION

• Seamless pleats
• Zipper on the side
• One side off shoulder
• French side seams
• French seams on the sleeve

DESCRIPTION

• 3 pleats on bonnet
2 adjustable straps till the back
2 straps in the middle till the back
• Hooks and eyes closure in the back
• Boning in the back near closure

DESCRIPTION

• Elastic straps till the waist and small hips with anneau





DESCRIPTION

- Seamless pleats
- Adjustable straps till the back
 - Anneau in the front
- Hooks and eyes closure

Bias finishing





P1

B1





DESCRIPTION

- Seamless pleats
- Adjustable straps till the back
- Hooks and eyes closure in the back
 - 4 boning seams

DESCRIPTION

Bias band finishing





PI

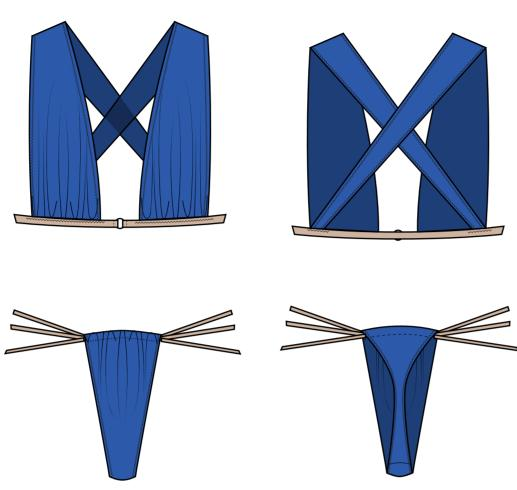
B1











- Gathering on the cup
- Goes till the back in cross
- Band with an anneau in the front

DESCRIPTION

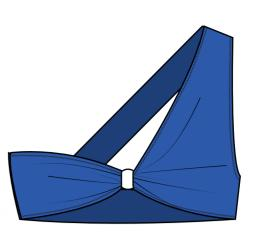
- Thong underwear
- 3 straps on each side till the back
 - Gathering in the front

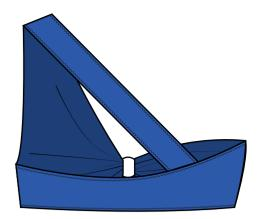




BE













DESCRIPTION

- Assymetrical design with gatherings in the cup
- Bandeau with zigzag finishing
- One side shoulder strap till the back in cross

DESCRIPTION

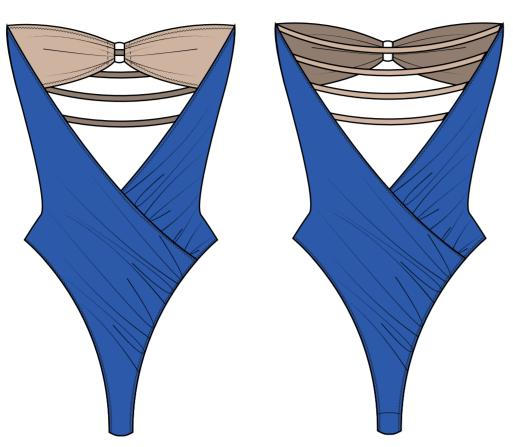
- Assymetrical design in 2 colours with gatherings
- Beige band on top attached with 2cm Elastic band with an anneau to the back
- Blue band below attached with 2cm Elastic band with an anneau to the back






BE





- Bandeau cups with anneau in the middle
 - Layered bodysuit with gatherings
- 4 elastic bands in the back









BE











DESCRIPTION

- Gathering on the cups
- Fixed cups on the Elastic band goes around the neck in cross and ties in the back
- Elastic band with anneau in the middle

DESCRIPTION

• Elastic straps in criss cross around the body with anneau in the middle





BL

BE